What do different housing densities look like?




Levi Landing, Springfield, OR

Examples of Low Density



Crescent Village (Eugene)



Examples of Low Density

Fairmount Square

Eugene, OR

слаттріе	5 01		Dei	1311
Housing	Тур	es		

Density <14 du/ac net

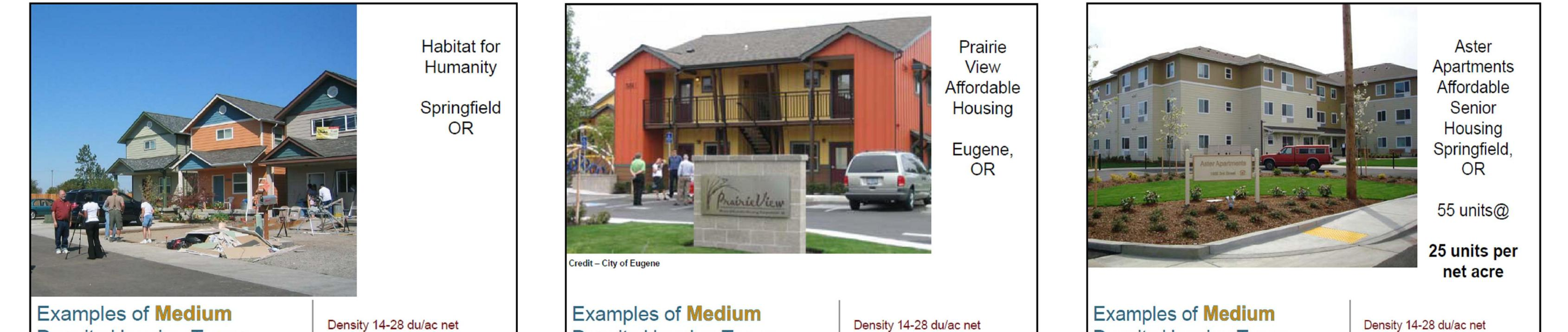
Examples of Low Density Housing Types

Density <14 du/ac net

Housing Types – Row Houses

Density Housing Types

Density <14 du/ac net



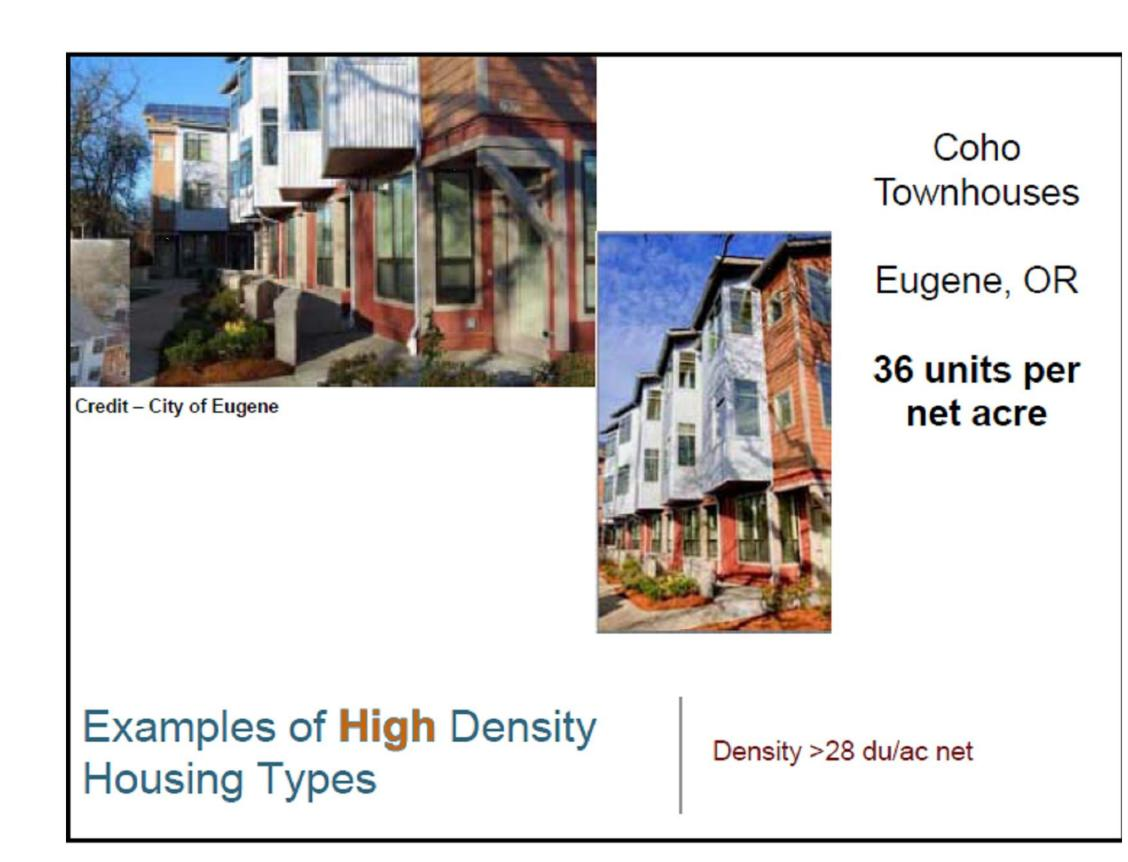
Density Housing Types

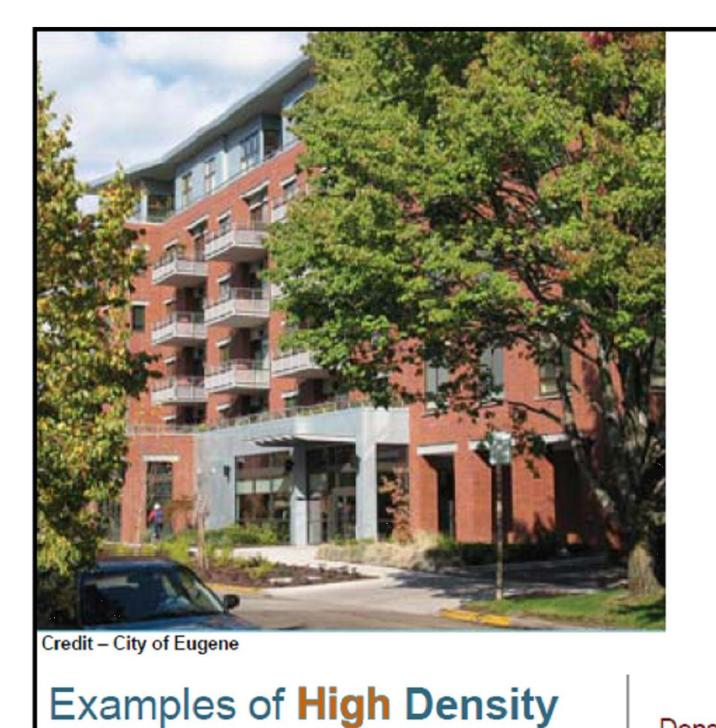
Density 14-28 du/ac net

Examples of Medium **Density Housing Types**

Density 14-28 du/ac net

Density >28 du/ac net

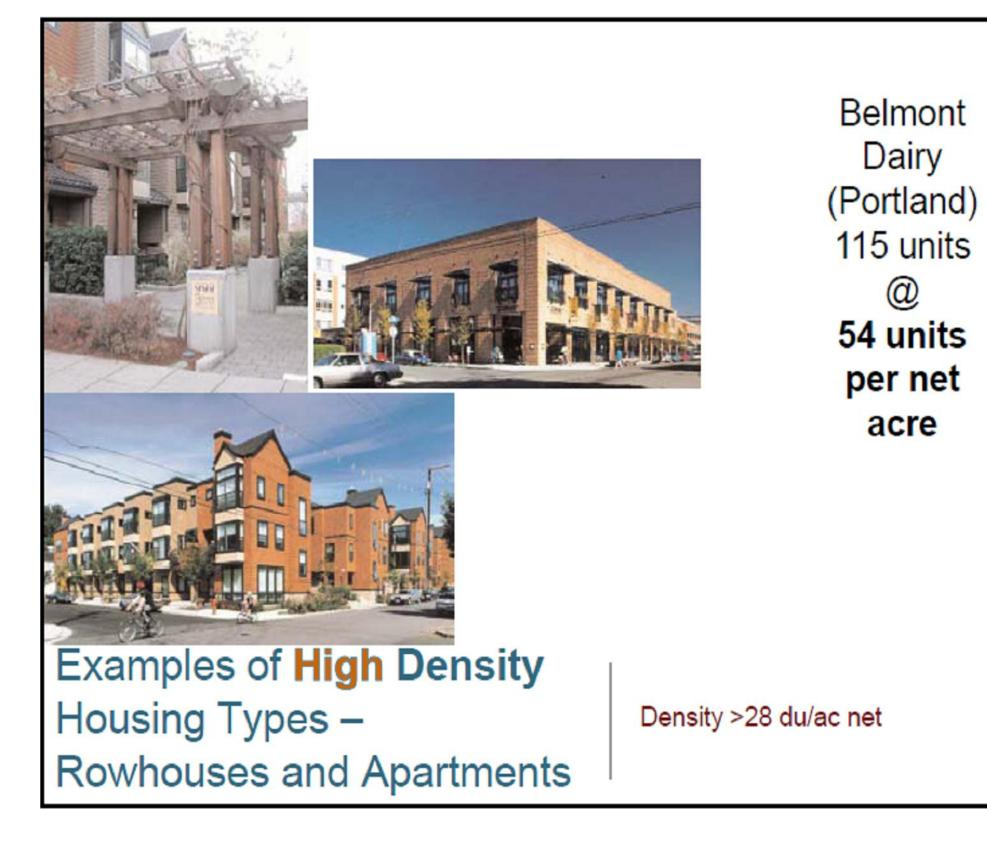




Housing Types

The Tate (Eugene) 54 units per net

acre





Credit - City of Eugene

Examples of High Density Housing Types

Apts. (Eugene) 18 units @ 64 units per net acre

Marion

Density >28 du/ac net



Examples of High Density Housing Types

Density >28 du/ac net

Village (Eugene) 68 units per net acre

Crescent



Courtside Apartments (Eugene)

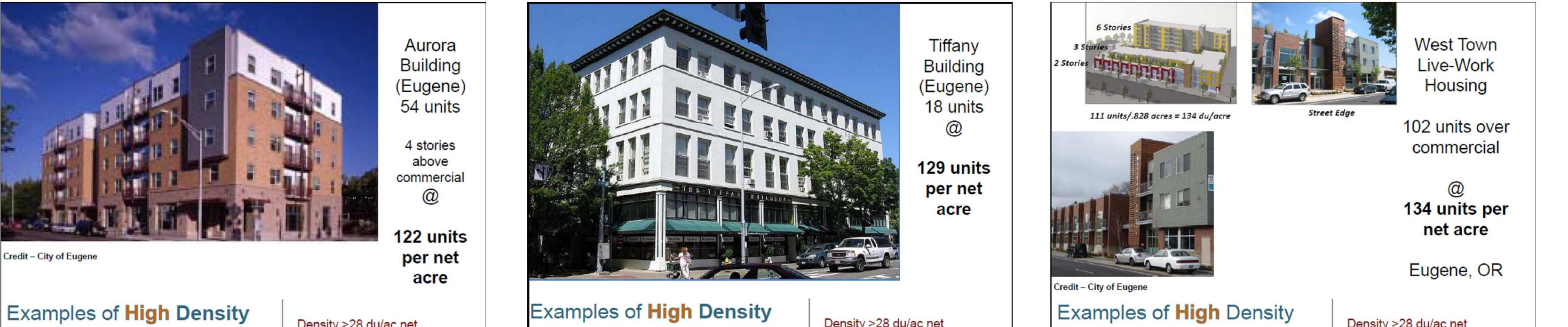
4 stories above commercial

109 units per net acre

Examples of High Density Housing Types – Mixed Use

Density >28 du/ac net

What do different housing densities look like?



Housing Types – Mixed Use

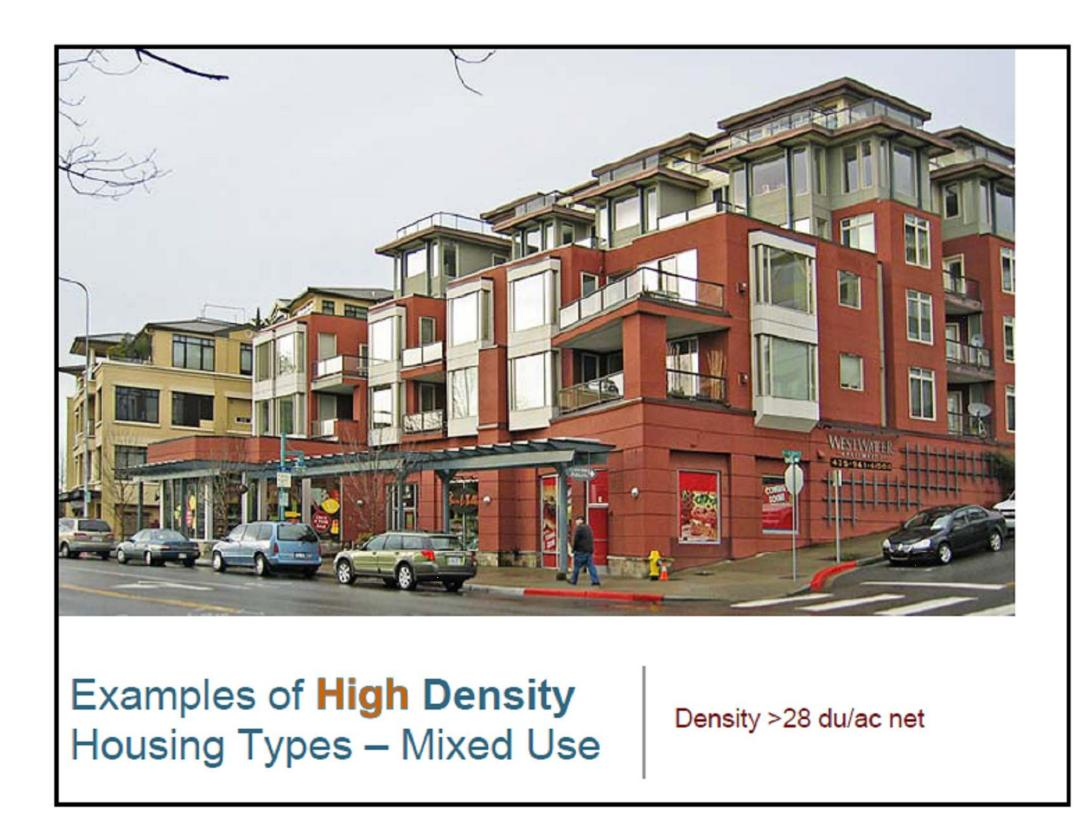
Density >28 du/ac net

Housing Types – Mixed Use

Density >28 du/ac net

Housing Types

Density >28 du/ac net



		Net Density (Target)	Characteristics	Construction Type	Parking Configuration
all-Lot Single Family/Duplex		8-20 du/acre (15 du/acre)	Small lots (max 6.000 sf), 2-3 stories with detached units, direct entry from street with potential for secondary units	Type V (max 3 stories/35 feet)	Individual garage/ driveway and on- street
Tawnhous e	TYPES	12-40 du/acre (30 du/acre)	2-4 stories with attached units, direct entry from street, units can be paired with flats for increased density	Type II/V (max 4 stories/50 feet)	Tuck-under garage/ driveway and on-street
Low-Rise Multifamily	ENTIAL	20-75 du/acre (55 du/acre)	2-4 stories with apartments/condos, single- or double-loaded corridors with lobby entrance, off-street parking in surface/structure	Type III (max 4 stories/50 feet)	Tuck-under parage or surface parking lot, potential for structured parking
Mid-Rise Multifamily	RESID	50-150 du/acre (110 du/acre)	4-6 stories with apartments/condos, single- or double-loaded corridors with lobby entrance, off-street parking structura/bolaw grado	Type I/III (max 5 stories/65 feet)	Ground floor podium/sub-grade or elevated structure
High-Rise Multifamily		75+du/acre	7+ stones, usually with base and point tower, single- and double- loaded comdors with lobby entrance, off-street parking in structure or below grade	Type I'll (max 12 stories/120 feet/no limits on Type I)	Off-street parking in structure or below grade

